





The mission «Beyond»

Acoustic Diagnostics
NUTRISS
Amyloid Aggregation
LIDAL
MINI-EUSO
XENOGRISS

Credits ESA



Agreements in place for the mission Beyond

- 6 new payloads for the mission «Beyond»
- 3 payloads (Amyloid Aggregation, Acoustic Diagnostics, Nutriss) under ESA resources (ASI-ESA cooperation agreement)
- 2 payloads (LIDAL, Xenogriss) under NASA resources (ASI-NASA MoU)
- 1 payload (Mini-EUSO) under ROSCOSMOS resources (specific agreement)



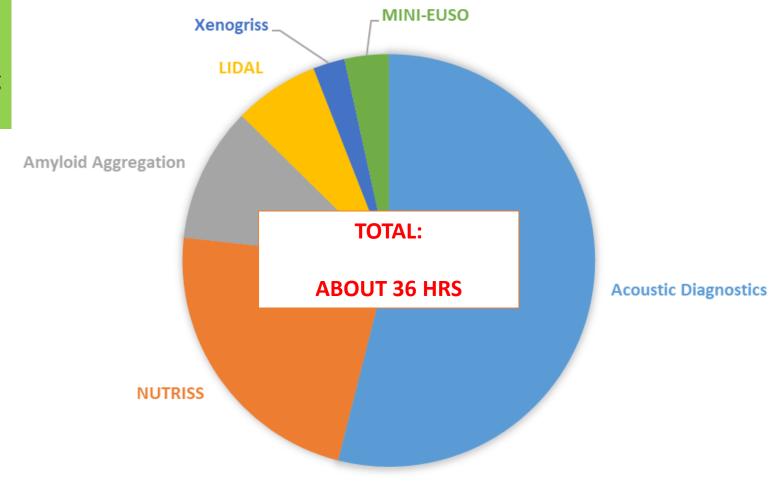
Credits ESA

Resources utilization for Beyond



More than 50 experiments proposed by IPs.

6 experiments proposed by ASI for a total of about 4 working days



NUTRISS






PI:

<u>Gianni Biolo</u>, Department of Medical Surgical and Health Sciences, University of Trieste, Trieste, Italy

- The goal is to monitor of mass and body composition to maintain energy balance during the long-term spaceflight
- Pre and post-flight anthropometric, body composition and blood chemistry as well as energy intake data collection shall be performed
- In flight monitoring of body mass and composition through the Body Mass Measurement Device (BMMD) and a bioimpedance analyzer (BIA), respectively.
- Experiment conducted by Luca in 6 sessions during his mission





Credits ESA

Acoustic Diagnostics

PI:

<u>Arturo Moleti</u>, Physics Department, University of Roma Tor

Vergata

PD:

Physics Department, University of Roma Tor Vergata, ALTEC

S.p.A.



- The goal is to evaluate possible hearing damage by comparing the results of several audiological tests performed on the astronauts before and after their mission, and by performing accurate otoacoustic emission (OAE) tests on a monthly base while on board the ISS.
- OAE measurement session on two astronauts (Luca Parmitano, ESA, and Andrew Morgan, NASA) during their mission on board the ISS (4-5 sessions)
- The astronauts set up and operate the experiment, guided by a user-friendly acquisition software
- Both ears tested in each session





Amyloid Aggregation

PI:

Cristina Casalone, S.C. Neuroscienze, Istituto Zooprofilattico Sperimentale del Piemonte Liguria e Valle d'Aosta, Torino

Agenzia Spaziale Italiana

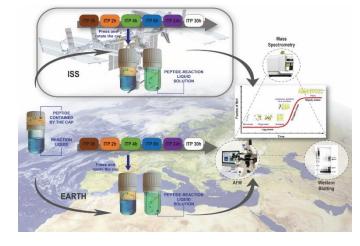
PD:

ALTEC S.p.A. – Torino

- Aim of this project: to assess possible increased predisposition to develop in space neurological diseases associated with protein aggregation such as Alzheimer's disease.
- disorders are characterized by the formation, in the brain, of ordered protein aggregates into amyloid plaques able to damage neural cells
- Amyloid β peptides of different size and propensity to aggregate were encapsulated in the cap of special jars
- Once on the ISS, the amyloid β peptides were mixed with the reaction fluid and kept for various interval of times (IT) at ambient temperature (ISS-Columbus module temperature) and then frozen to stop amyloid aggregation
- Results compared with data collected on Earth in same protocol recapitulating the same ISS conditions



Credits ESA







LIDAL



Credits NASA

PI: Livio Narici University of Rome Tor Vergata, Department of Physics (URTV)

PD: Kayser Italia s.r.l., Livorno

- The objective of the project is to provide a detector able to measure all the relevant radiation and to use it to study the radiation environment in the ISS during the next years when the solar activity is increasing toward the solar maximum.
- developed as an upgrade of the ALTEA detector system, extending ALTEA's measuring window to all the relevant charged components, and also to measure the velocity of each individual particle, largely enhancing the ability to distinguish the charge of each particle
- measurements in the Columbus module for at least 18 months (activation: jan 2020)
- data will be analyzed and downlinked in real-time on Earth where they will undergo further off-line analyses.





